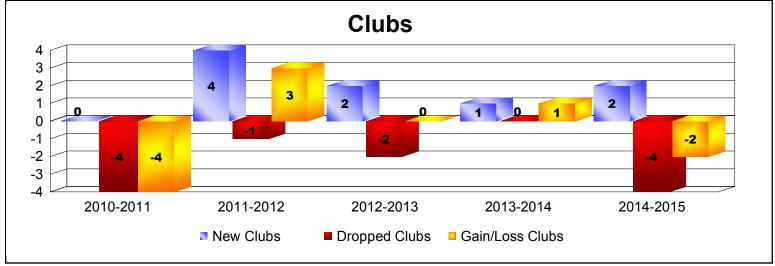
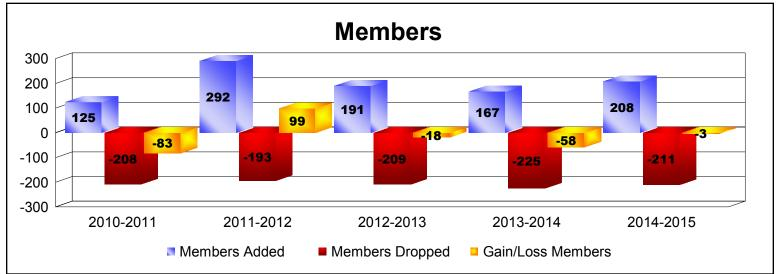
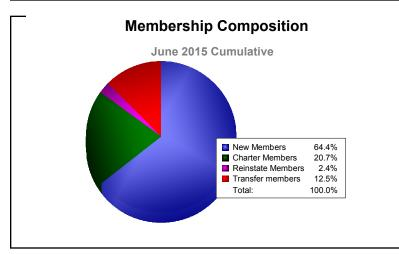
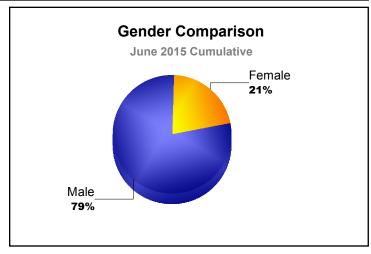
District 103IW As of June 2015 Cumulative

Year	New Clubs	Dropped Clubs	Gain/ Loss Clubs	New Members	Charter Members	Reinstate Members	Transfer Members	Total Member Added	Total Members Dropped	Gain/ Loss Members
2010-2011	0	-4	-4	97	0	4	24	125	-208	-83
2011-2012	4	-1	3	175	95	4	18	292	-193	99
2012-2013	2	-2	0	118	46	5	22	191	-209	-18
2013-2014	1	0	1	116	20	6	25	167	-225	-58
2014-2015	2	-4	-2	134	43	5	26	208	-211	-3
Average	2	-2	0	128	41	5	23	197	-209	-13









MBR0065 Page 1 of 1 7/23/2015 9:08:36AM